# City of Gainesville



Betsy Waite, Wild Spaces & Public Places Director City of Gainesville

WILD SPACES & PUBLIC PLACES UPDATE TO THE GENERAL POLICY COMMITTEE
JANUARY 14, 2021

### Wild Spaces & Public Places History

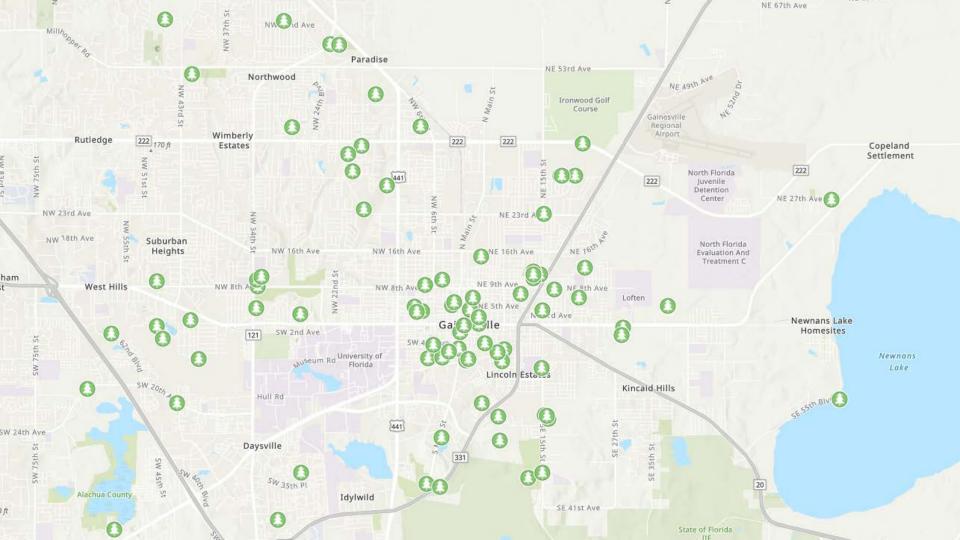
- November 15, 2012 PRCA Vision 2020 Master Plan approved by City Commission
- February 18, 2016 City Commission approved a list of 99 potential WSPP projects and a list of potential City/County projects
- November 8, 2016 Ballot initiative for WSPP approved by voters to acquire and improve environmentally sensitive lands to protect drinking water sources, water quality, and wildlife habitat, and; to create, improve and maintain parks and recreational facilities
  - January 1, 2017 8 year long ½ cent sales tax collection begins, ~\$5,808,000 per year, ~\$46.5M for Gainesville
- April 20, 2017 City Commission approves WSPP projects for 2017
- April 20, 2017 and September 14, 2017 City executes interlocal agreements with the County for \$3,000,000 for specific projects that have county-wide impact and \$660,000 from the County's WSPP Municipal Grant Program
- September 28, 2017 General Policy Committee received a presentation from PRCA with updates on 2017 projects and proposed projects for 2018

- April 12, 2018 General Policy Committee received a presentation on WSPP 2018-2020 projects
- January 10, 2019 General Policy Committee received a presentation on WSPP 2018-2020 projects
- April 11, 2019 General Policy Committee received a presentation on WSPP 2018-2020 projects
  - May 16, 2019 City Commission received a presentation on WSPP 2018-2020 projects
- August 22, 2019 General Policy Committee received a presentation on WSPP 2018-2020 projects
  - October 3, 2019 City Commission received a presentation on the Clarence R. Kelly Community Center Project
- October 17, 2019 City Commission received a presentation on a list of small proposed WSPP projects
  - November 7, 2019 City Commission received a presentation on the Masonic Lodge
  - March 12, 2020 General Policy Committee received a presentation on project updates, a financial overview and discussed future projects for 2021-2024

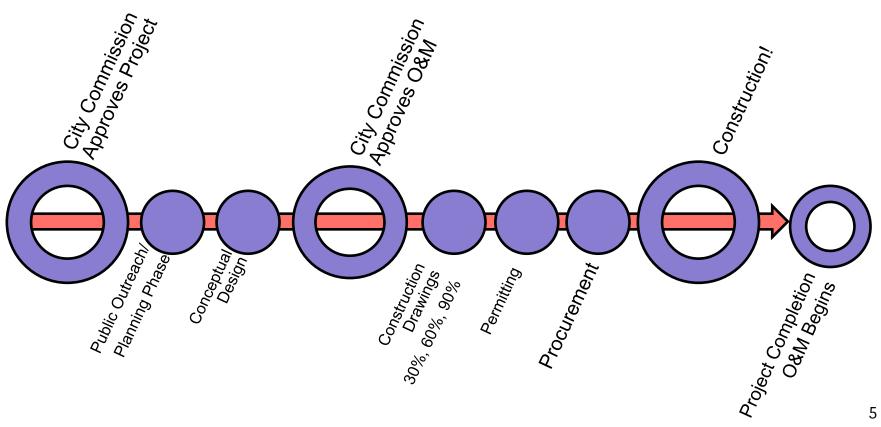
### **WSPP** Approach



Constructing an innovative, inclusive and resilient community for all neighbors



### **Project Implementation Framework**



## Agenda

- **WSPP Project Updates**
- Revenue & Expenditure Update
- Planning for the Future, WSPP FY21-24

## **Project Updates**

#### **Recently Completed**

- Albert "Ray" Massey (Westside) Park Improvements
- **Output** Depot Park Improvements
- Hippodrome Theatre Improvements
- Morningside Nature Center Improvements
- Nature Center at Hogtown Creek
  Headwaters Nature Park

- Northside Park Improvements
- **Oakview Park Improvements**
- Springtree Park Improvements
- T.B. McPherson Recreation Complex Improvements
- Wilhelmina Johnson Resource Center / Sharmie Ffar Park Improvements

### Albert "Ray" Massey (Westside) Park Improvements







### **Depot Park Electrical Improvements**












### **Hippodrome Theatre Improvements**



### For a tour of the Hippodrome renovations please visit:

https://vimeo.com/471935617?fbclid=IwAR31L04CievjYyw4DISuFmT3CpBL28sy9H-qMf5ovyONfkf6ZFW\_IKhoI8U

### Morningside Nature Center Improvements

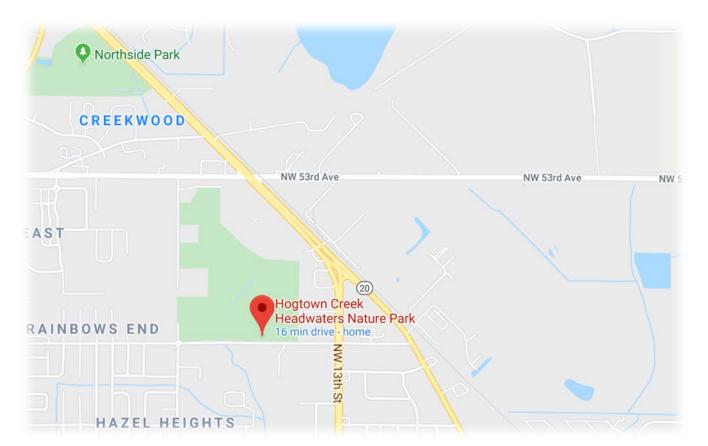




Timucuan Indian Paha Reconstruction

# Nature Center at Hogtown Creek Headwaters Nature Park





### **Pre-Renovation**



2008



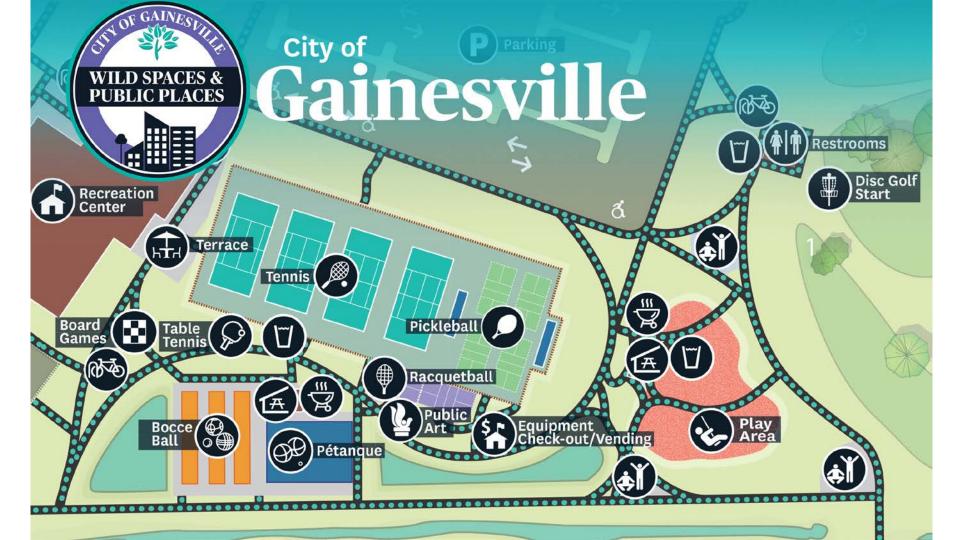
NORTH ELEVATION





### **Northside Park Improvements**





















### **Springtree Park Improvements**



New Playground, Overlook Deck & Pavilion



### T.B. McPherson Recreation Complex Improvements



**Tennis Court Reconstruction** 

# Wilhelmina Johnson Resource Center / Sharmie Ffar Park Improvements



# Revenue & Expenditures



	Funds Received*		Funds Expended*	
FY 2017	\$	4,241,520.45	\$	447,224.30
FY 2018	\$	8,002,873.32	\$	1,952,530.06
FY 2019	\$	8,226,503.92	\$	4,541,765.27
FY 2020	\$	7,309,429.97	\$	6,901,243.58
FY 2021	\$	789,231.31	\$	246,931.16
	\$	28,569,558.97	\$	14,089,694.37

<sup>\*</sup>Preliminary numbers. FY20 audit doesn't complete until March, 2021. FY21 funds received and expended through November 30, 2020.

R	eı	ver	<b>1</b> U	es

			<b>3</b>
	<b>Projection</b>	<b>Projection</b>	Growth
FY 2017 (Received)	\$4,241,520.45	\$4,241,520.45	\$4,241,520.45
FY 2018 (Received)	\$8,002,873.32	\$8,002,873.32	\$8,002,873.32
FY 2019 (Received)	\$8,226,503.92	\$8,226,503.92	\$8,226,503.92
FY 2020 (Received)	\$7,309,429.97	\$7,309,429.97	\$7,309,429.97
FY 2021 (Projected)*	\$5,808,000.00	\$7,117,241.00	\$8,160,000.00
FY 2022 (Projected)	\$5,808,000.00	\$7,500,000.00	\$8,323,200.00
FY 2023 (Projected)	\$5,808,000.00	\$8,000,000.00	\$8,489,664.00
FY 2024 (Projected)	\$5,808,000.00	\$8,500,000.00	\$8,659,457.28
FY 2025 (First Quarter)	\$1,452,000.00	<u>\$2,167,500.00</u>	<u>\$2,208,161.61</u>
	\$52,464,327.66	\$61,065,068.66	\$63,620,810.55
**County WSPP Funding	\$3,660,000.00	\$3,660,000.00	\$3,660,000.00
	\$56,124,327.66	\$64,725,068.66	\$67,280,810.55

**Original** 

Current

Strong

The sales tax began on January 1, 2017. FY2017 reflects 9 months of revenue. \*Projected by the Florida Department of Revenue's Office of Tax Research. \*\*The City executed two interlocal agreements with the County in 2017 for partial funding for specific projects.

## Remaining Projected Revenue

Original Projection

**Current Projection** 

Strong Growth

\$26,975,460.72

\$35,576,201.72

\$38,131,943.61

# **Expenditures**

#### **WSPP Fiscal Year Expenditures**



### Planning for the Future, WSPP FY21-24

See spreadsheet and Gantt Chart

Questions?

