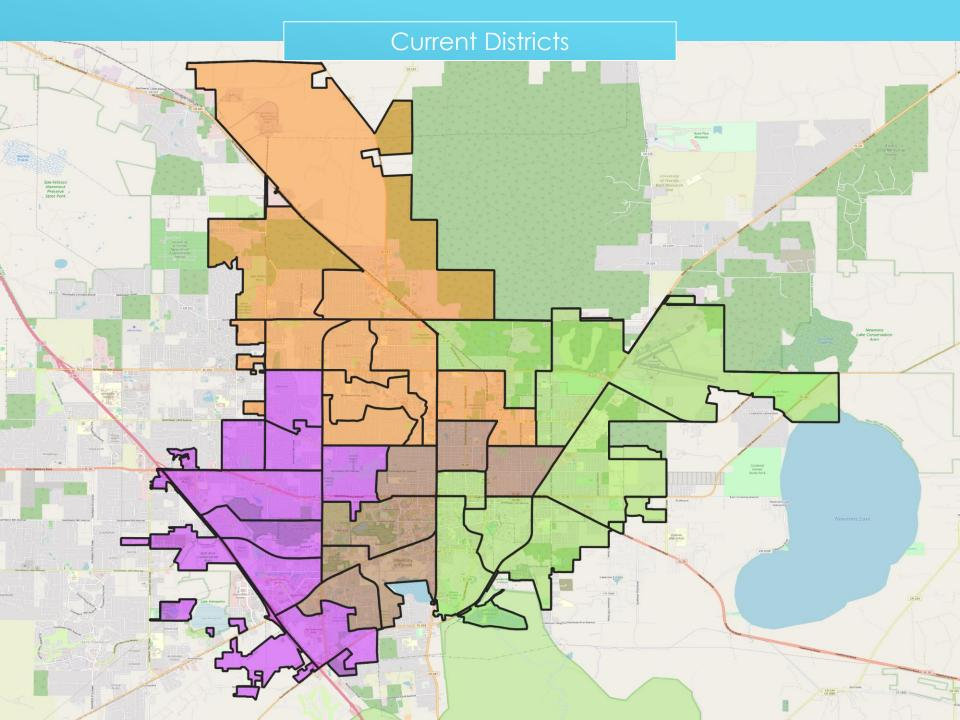
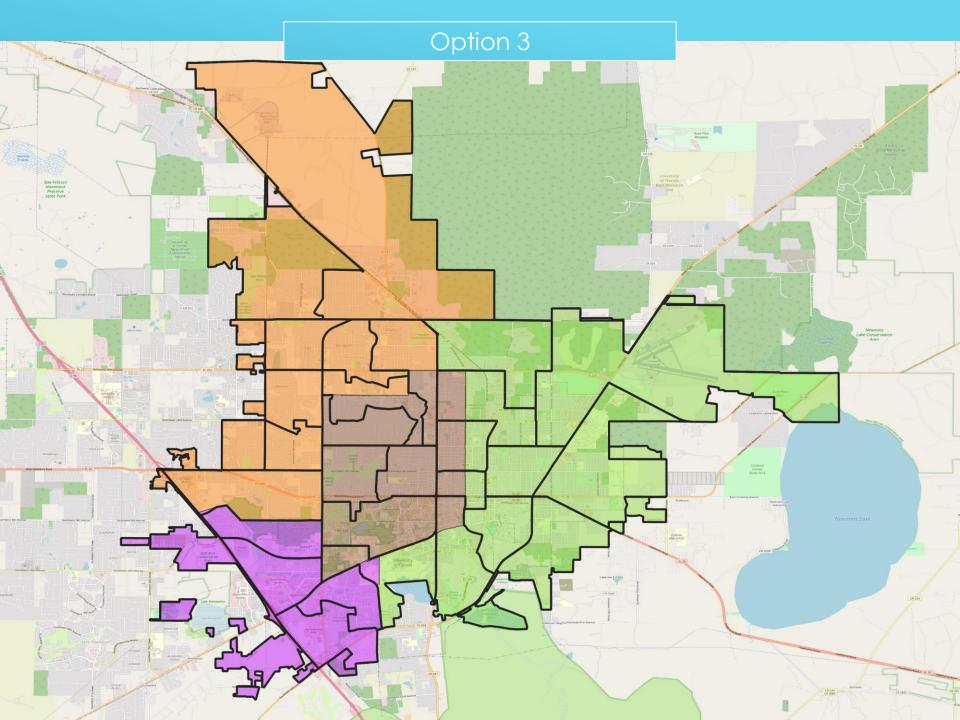
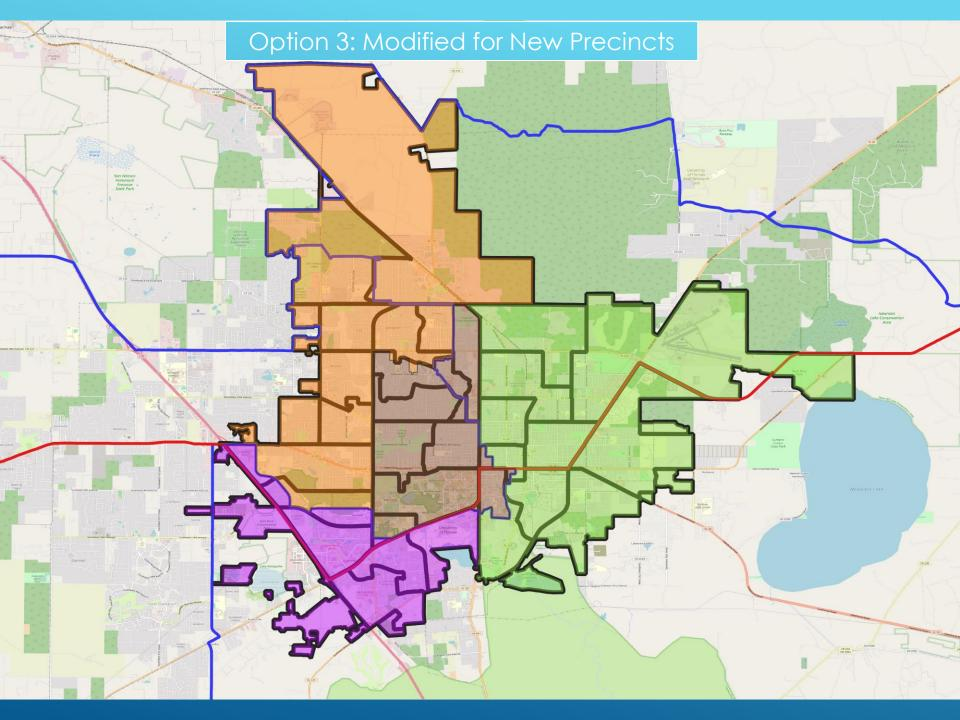
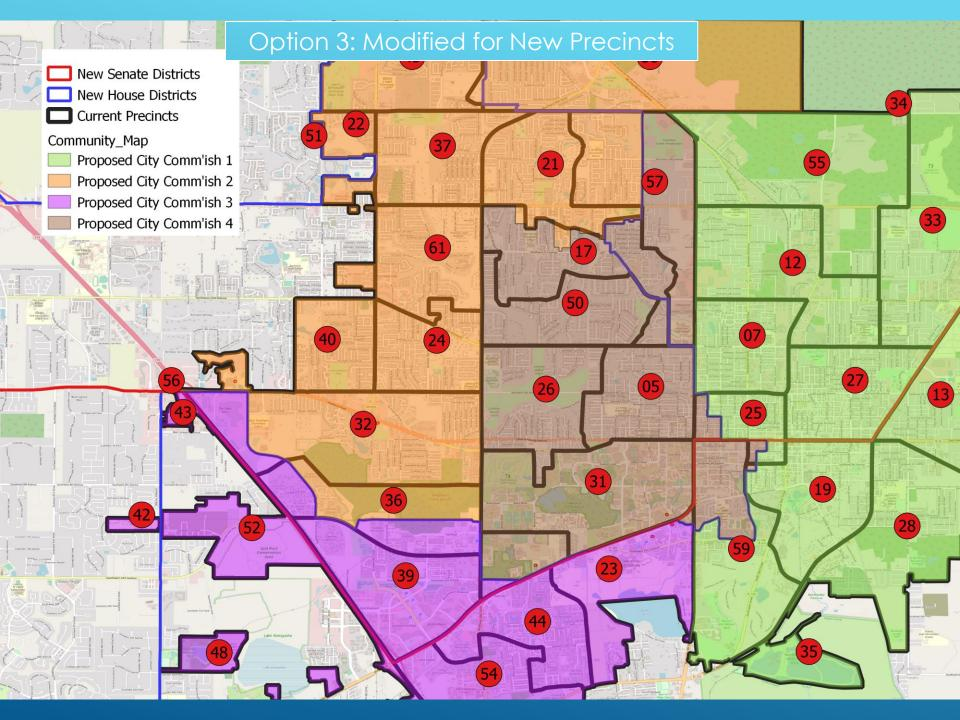
## GAINESVILLE REDISTRICTING PLANS

Michael McDonald • Daniel Smith
Professors of Political Science
University of Florida









## **Population Statistics**

Curren	t			Option	3			Option 3: Precinct Adjustment				
District	Total Pop	Dev.	% Dev.	District	Total Pop	Dev.	% Dev.	District	Total Pop	Dev.	% Dev.	
1	34,721	-550	-1.6%	1	35,254	-17	0.0%	1	34,645	-626	-1.8%	
2	32,670	-2,601	-7.4%	2	35,227	-44	-0.1%	2	34,124	-1,147	-3.3%	
3	36,659	1,388	3.9%	3	35,454	183	0.5%	3	36,437	1,166	3.3%	
4	37,035	1,764	5.0%	4	35,150	-121	-0.3%	4	35,879	608	1.7%	

Current					Option 3					Option 3: Precinct Adjustment					
	Non- Hispanic White	Black	Hispanic	Asian		Non- Hispanic White	Black	Hispanic	Asian		Non- Hispanic White	Black	Hispanic	Asian	
District	VAP	VAP	VAP	VAP	District	VAP	VAP	VAP	VAP	District	VAP	VAP	VAP	VAP	
1	43.0%	37.2%	12.4%	6.3%	1	41.4%	40.5%	10.8%	5.9%	1	40.9%	42.8%	10.4%	4.5%	
2	64.2%	16.4%	10.5%	7.2%	2	67.2%	13.2%	10.5%	7.1%	2	67.2%	12.7%	11.2%	7.1%	
3	57.3%	15.2%	15.7%	11.0%	3	46.2%	18.4%	18.6%	16.7%	3	46.2%	18.6%	18.0%	16.9%	
4	59.4%	12.1%	15.0%	12.8%	4	68.7%	8.7%	13.8%	7.8%	4	69.0%	7.5%	14.0%	8.5%	