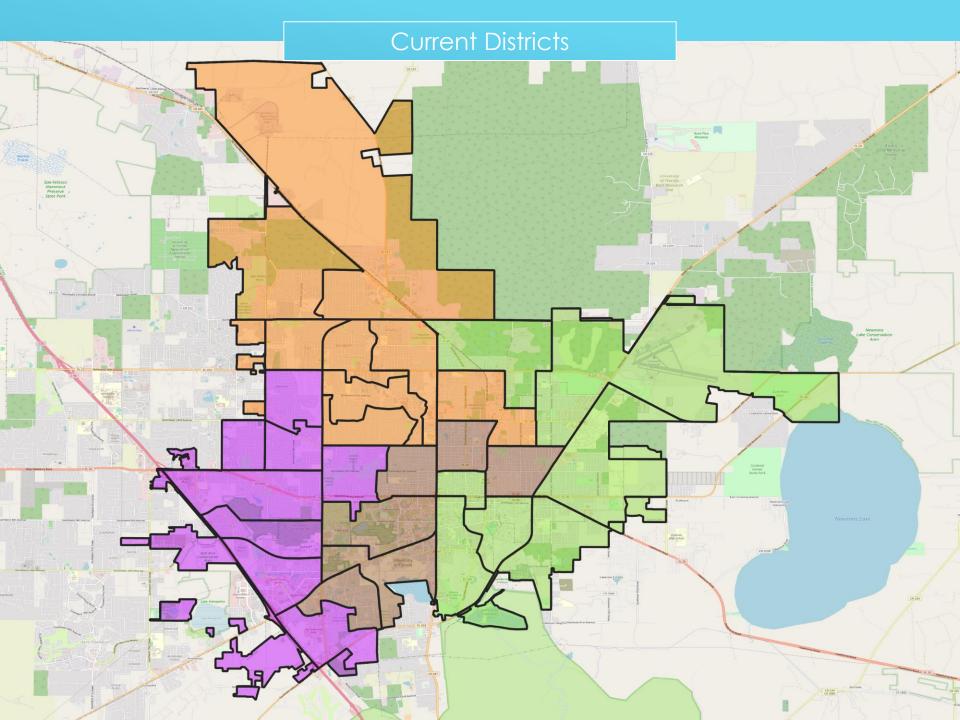
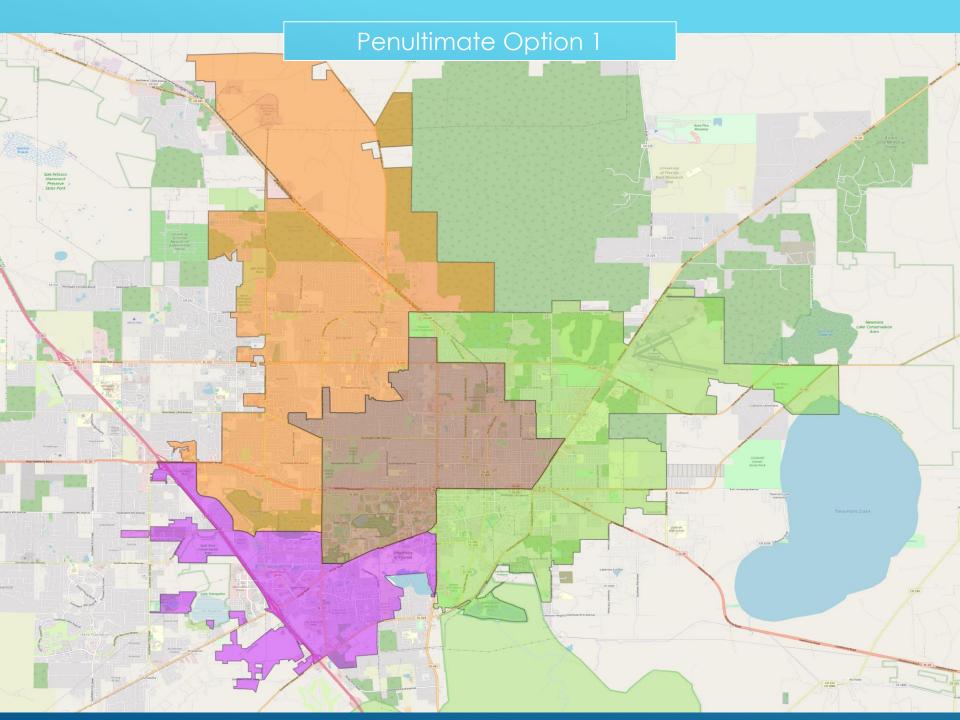
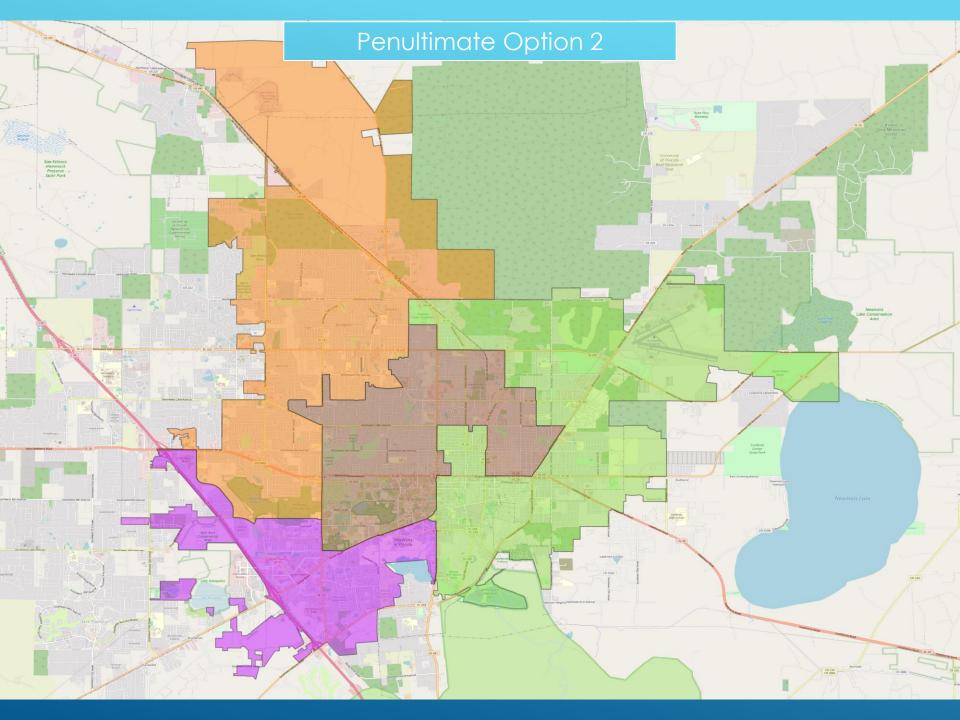
GAINESVILLE REDISTRICTING PLANS PENULTIMATE OPTIONS

Michael McDonald • Daniel Smith
Professors of Political Science
University of Florida







Population Statistics

| Curren | ıt | | | Penulti | mate Opti | on 1 | | Penultimate Option 2 | | | | |
|----------|-----------|--------|--------|----------|-----------|--------|--------|----------------------|-----------|-------|--------|--|
| District | Total Pop | Dev. | % Dev. | District | Total Pop | Dev. | % Dev. | District | Total Pop | Dev. | % Dev. | |
| 1 | 34,721 | -550 | -1.6% | 1 | 32,422 | -2,849 | -8.1% | 1 | 35,181 | -90 | -0.3% | |
| 2 | 32,670 | -2,601 | -7.4% | 2 | 35,132 | -139 | -0.4% | 2 | 35,132 | -139 | -0.4% | |
| 3 | 36,659 | 1,388 | 3.9% | 3 | 36,437 | 1,166 | 3.3% | 3 | 36,437 | 1,166 | 3.3% | |
| 4 | 37,035 | 1,764 | 5.0% | 4 | 37,094 | 1,823 | 5.2% | 4 | 34,335 | -936 | -2.7% | |

| Current | | | | | Penultimate Option 1 | | | | | Penultimate Option 2 | | | | | |
|----------|--------------|-------|----------|-------|----------------------|--------------|-------|-------|-------|----------------------|--------------|-------|-------|-------|--|
| | Non-Hispanic | Black | Hispanic | Asian | | Non-Hispanic | Black | Asian | Asian | | Non-Hispanic | Black | Asian | Asian | |
| District | White VAP | VAP | VAP | VAP | District | White VAP | VAP | VAP | VAP | District | White VAP | VAP | VAP | VAP | |
| 1 | 43.0% | 37.2% | 12.4% | 6.3% | 1 | 42.1% | 38.4% | 12.0% | 6.3% | 1 | 43.1% | 37.3% | 12.2% | 6.3% | |
| 2 | 64.2% | 16.4% | 10.5% | 7.2% | 2 | 67.3% | 12.6% | 11.1% | 7.2% | 2 | 67.3% | 12.6% | 11.1% | 7.2% | |
| 3 | 57.3% | 15.2% | 15.7% | 11.0% | 3 | 46.2% | 18.6% | 18.0% | 16.9% | 3 | 46.2% | 18.6% | 18.0% | 16.9% | |
| 4 | 59.4% | 12.1% | 15.0% | 12.8% | 4 | 66.9% | 12.3% | 12.7% | 6.8% | 4 | 67.9% | 11.3% | 12.6% | 6.9% | |