Public Safety Update Fire Rescue



10/1/2021 - 03/31/2022

Gainesville, FL

Responsible
Accountable
Professional
Innovative
Dedicated

211144

May 12, 2022

The City of Gainesville

Neighbors **141,085**

(Flux during the day) +10,000

Buildings 12,000

(In constant change)

Calls for Service: 10,108

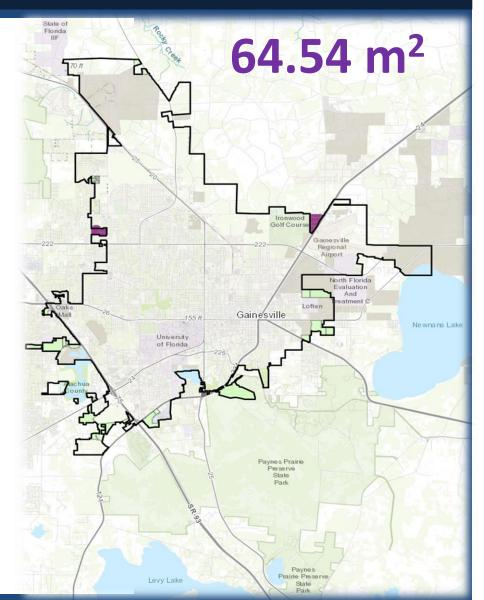
Unit Responses: 14,087

Fire Personnel 205.5

Dual Certified Firefighters 189

Inspectors 4

Investigator 1





To protect and serve through community involvement, education, prevention, and rapid intervention by professionals committed to excellence.











Community Involvement - Community F.I.R.S.T.

Chief Dixon was chosen as the City's champion for the development and launch of the Community F.I.R.S.T. program. The Porters Community is only the beginning of efforts to better connect with and provide resources in neighborhoods across Gainesville.

- Traffic/Parking
- Crime/Noise
- Property Blight
- Health and Safety
- MyGNV app





Community Involvement - Homelessness

ASSISTING AGENCIES GPD PCRA GRACE CODES

Outcome(s):


- Twenty four neighbors have been moved to permanent supportive, rapid, or sustained housing!
- Improved data collection and collaboration has positioned those charged to better plan, prepare, and respond to needs





Community Involvement – Emergency Management

- City Emergency Operations Plan
- City Inclement Weather Plan
- Disaster Reunification Plan
- COVID (with Risk)
- Natural Disaster Briefings
- City Shelter Retrofitting
- Local Mitigation Group
- ICS Training
- Disaster/Active Killer Exercises
- 60+ Special Events





Education

Safety/Health Fairs	10
Smoke Detector Installs	195
Car Seat Technician Class	2
Car seat installations	83
Fire Extinguisher Training Classes	5
Virtual Fire Station Tours	4
Fire Station Tours	15
Fire Company Visits	24
Public Education Presentations	6
*Social media, marketing, branding	








Prevention

Risk Reduction		
Occupancy Inspection	S	620
Follow up Inspections		417
Night Inspections		220
Investigations		52
Follow up Investigation	ons	78
Accidental		44.2%
Incendiary		15.4%
Arson		1.9%
Undetermined		38.5%
Arrests- 2	Injuries- 4	
Juvenile Diversion- 3	Casualties- 1	





All Hazards Response







Calls for Service: 10,108

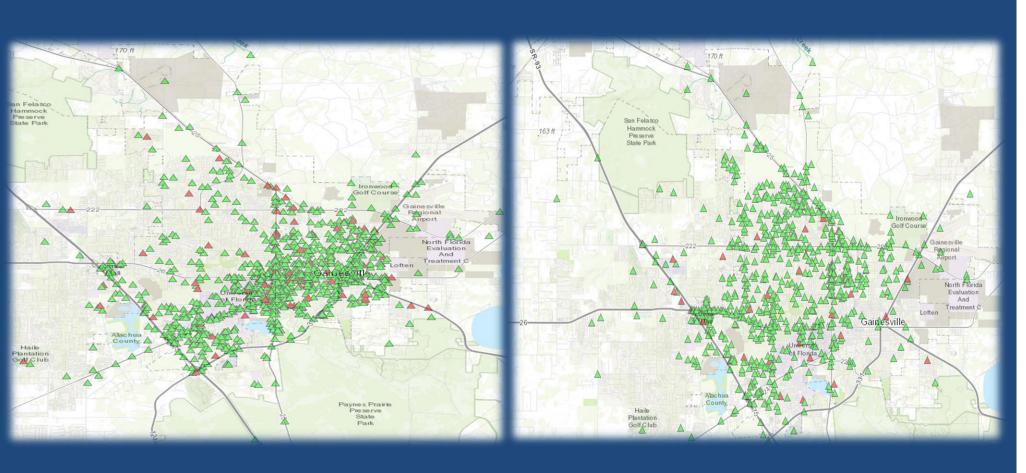
Unit Responses: 14,087



Fire

District 1

District 2

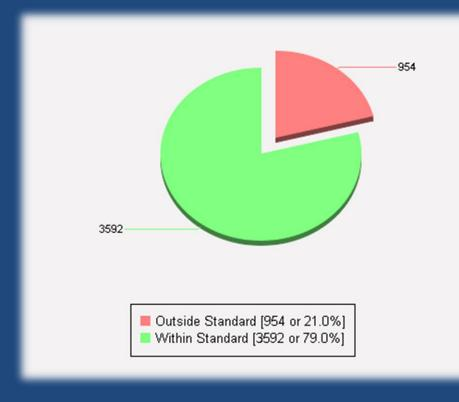


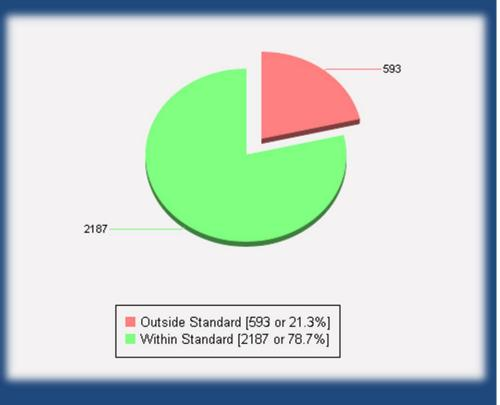


EMS

District 1

District 2







CRP

Wellness Checks	93
Patients Enrolled	45
Patients Graduated	13
Referrals	146
Needs Paired	100+
New Partners	8
Interns	23
Vaccines Administered	155
Monoclonal Treatments	62
Total Patient Contact	432





Committed to Excellence!





S.W.O.T.

STRENGTHS	Our people
WEAKNESSES	Reserve capacity
OPPORTUNITIES	Surtax, partnerships, innovative thinkingfunding
THREATS	Our facilities staffing/retention



Thank you!



Responsible
Accountable
Professional
Innovative
Dedicated