Paynes Prairie Sheetflow Restoration Project Update

Alice Rankeillor Water/Wastewater Systems Gainesville Regional Utilities

City Commission Update February 5, 2015





Exhibit G: Location Map Paynes Prairie Sheetflow Restoration

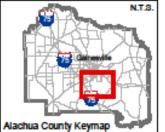
Legend




Sweetwater Branch



Local Lakes



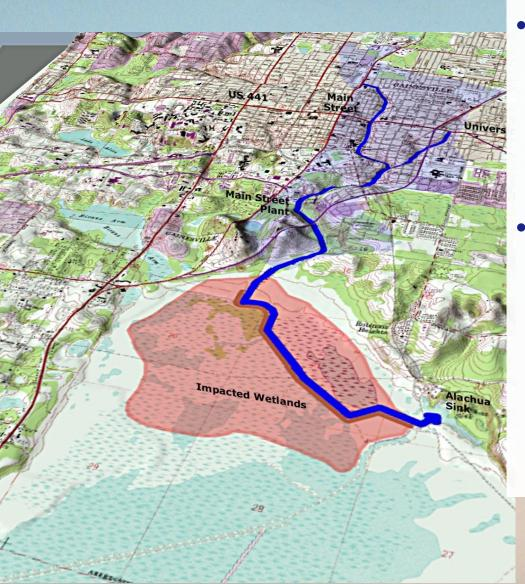






TRAILS GRANT APPLICATION EXHIBIT G LOCATION MAP AND PLOTTED 022-42012 BY C.A.O.

Historical Impacts



- 1800s to present: Urbanization of Gainesville
 - Stormwater runoff
 - Trash & sediment
 - WW Effluent
 - Septic Tanks
- 1930s: Sweetwater Branch channeled directly to Alachua Sink
 - 1,300 acres of wetlands impacted.
 - Direct flow path from Gainesville to Alachua Sink

Alachua Sink Total Maximum Daily Load (TMDL) Adopted in 2006

	N Reduction	N Reduction
	(%)	(lb/yr)
Main Street WRF	55%	48,000
Stormwater	45%	13,000
Other Sources	45%	145,000



Environmental Benefits

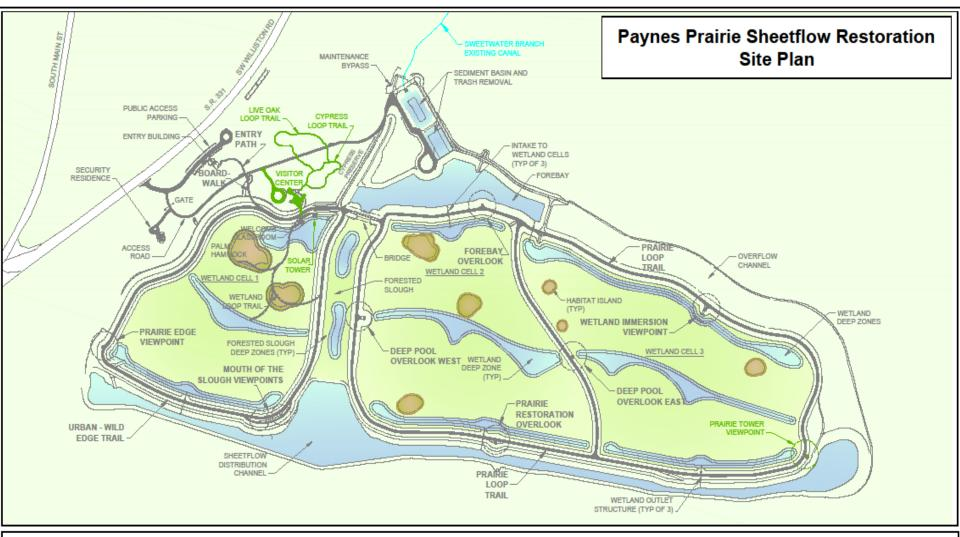
Water Quality Benefits

- Exceeds total N TMDL
- Achieves background total N and P on Prairie
- Removes sediment and trash

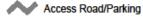
Hydrologic Restoration Benefits

- Restores Sweetwater Branch sheetflow to about 1,300 acres
- Removes 2 miles of Sweetwater Branch Canal Conservation
- Adds 264 acres to the State Park





Current Construction Contract



Entry Building

Security Residence

Sediment & Trash Removal Facility



Nature Trails

Boardwalk

Bridge

Viewpoints/ Overlooks

Shallow Water

Habitat Island



Future Park Improvements



Solar Viewing Tower

Prairie Tower Viewpoint





-6



City Commission History

April 2007

Project Concept Approved

June 2010

30 % Plans Presentation Received

October 2011

60 % Plans Presentation & Park

Operation Referral to RCAPW

Committee

January 2011

Construction Contract Approval &

Update on EPA Regulations

June 2012


RCAPW Committee Recommendation on Management of Public Use Facilities


July 2012


Final Plans Presentation and Inclusion of FY 13 Unfunded Increment Request (\$102,000) for Park Operation in PRCA Budget













Operation of Public Use Facilities

Offset Operational Costs by Collection of Entrance Fees

Estimated \$35,000 in annual revenue

Short Term Options (FY 15)

- Do not open the park, continue group tours by special arrangement
- Open the park on weekends starting May 1, 2015 requires \$51,492 special increment
 - Special increment includes: staff, contractual services, plus one time vehicle purchase
 - > GRU will assist with scheduling group tours and providing tour guides



Operation of Public Use Facilities

Long Term Options

- Operation by City of Gainesville Parks and Recreation requires \$52,100 \$126,800 PRCA annual budget increment
- Potential option for full time operation by Florida Division of Parks and Recreation being discussed. Budget increment to be determined



Questions?

