

Innovation District Infrastructure Improvement Area Update

Utility Advisory Board Item #180059 June 14, 2018

Overview

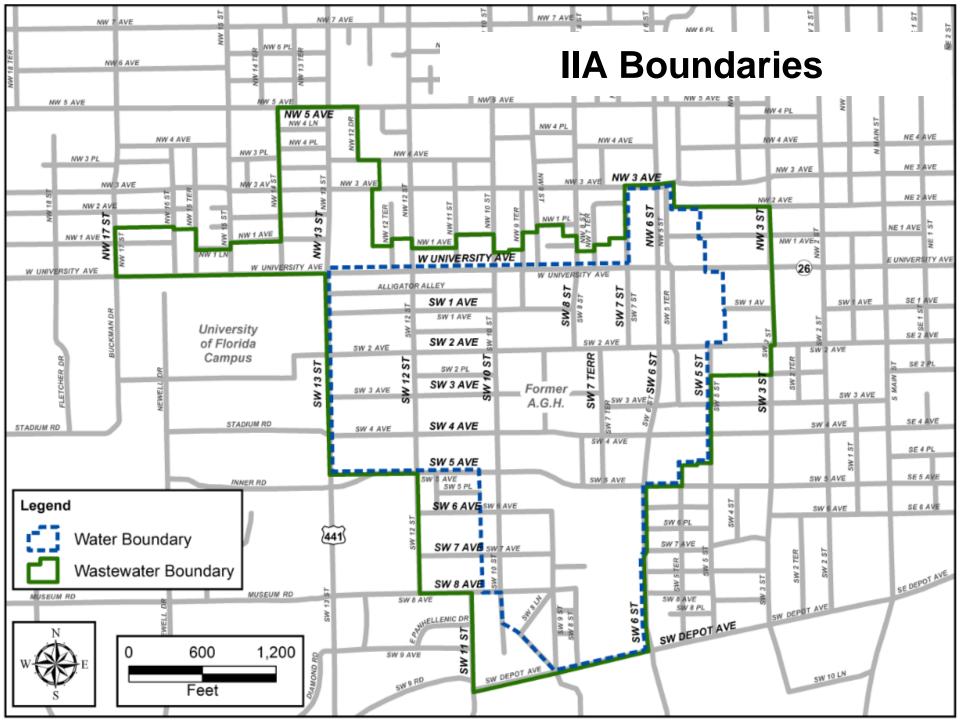
- Purpose: 20 yr master plan and funding mechanism for water & sewer capacity improvements in designated area
- City Commission direction starting in 2011
- Ordinance passed & effective as of April 7, 2016
- Annual Review of revenues & expenditures per City Commission direction

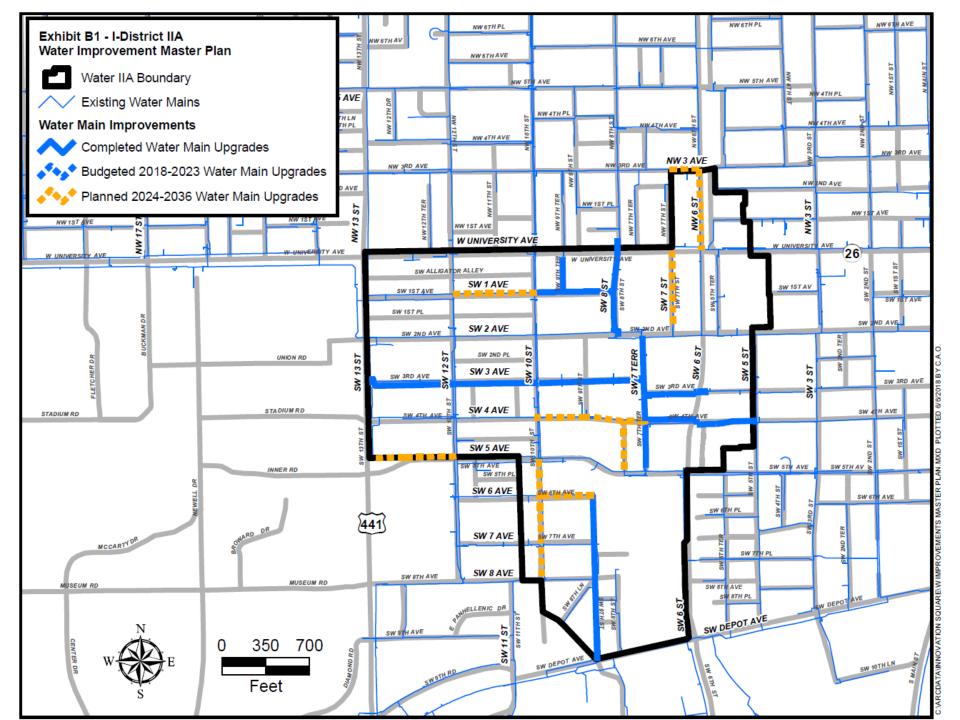


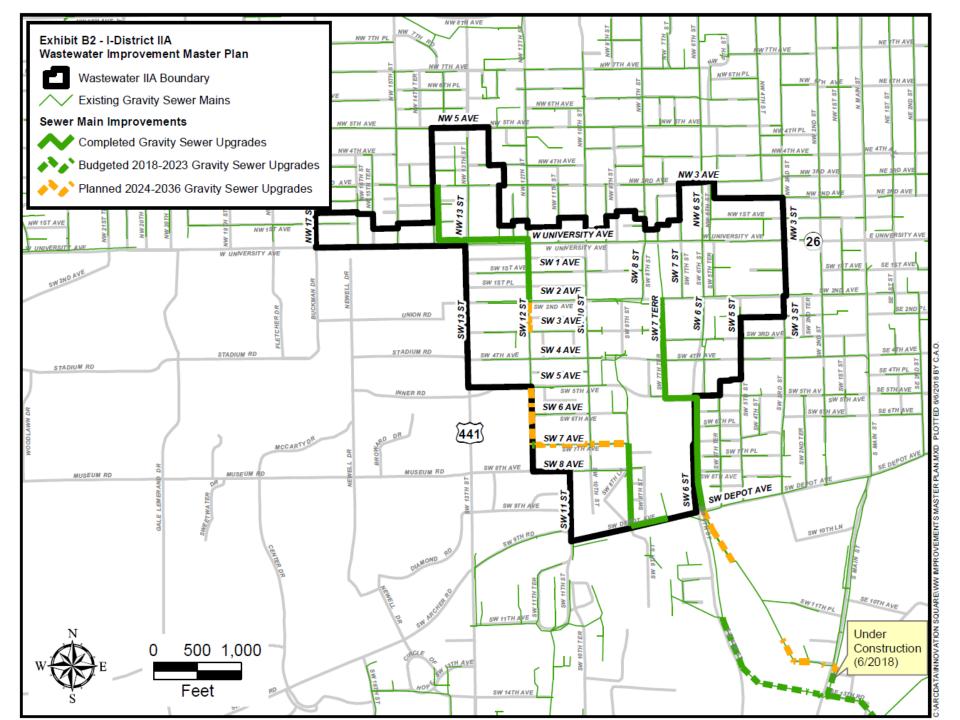
Review Procedures

- Annual review of IIA revenues & expenditures as part of budget process
- Internal caps for cumulative (Expenditures – Revenues) of \$1.5M for water and \$1.5M for wastewater
- If cap exceeded at annual review, more detailed review of IIA & development of revised timeline for cost recovery

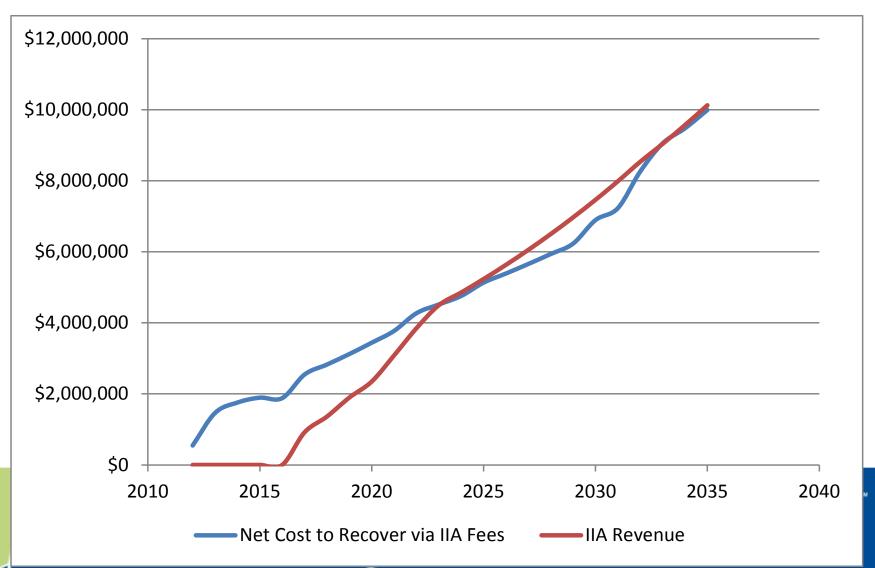








Projected Cumulative IIA Expenditures & Revenues with Interest



I-District IIA Expenditures & Revenue Water

	Α	В	С	D	E	F
Year	Water Capacity Improvement Cost	Water T&D Connection Charge Revenue	IIA Revenue	Total Revenue	Revenue - Expenditure	Cumulative Revenue - Expenditure with interest
2012-2016	\$1,137,655	\$182,794		\$182,794	-\$954,861	-\$1,108,523
2017	\$2,984	\$3,100	\$46,596	\$49,696	\$46,712	-\$1,111,694
2018	\$84,000	\$90,000	\$250,000	\$340,000	\$256,000	-\$905,721
2019	\$10,000	\$40,000	\$120,000	\$160,000	\$150,000	-\$796,478
2020	\$10,000	\$40,000	\$100,000	\$140,000	\$130,000	-\$702,319
2021	\$100,000	\$40,000	\$100,000	\$140,000	\$40,000	-\$693,924



I-District IIA Expenditures & Revenue Wastewater

	Α	В	С	D	E	F
Year	WW Capacity Improvement Cost	WW Collection Connection Charge Cost Share	IIA Revenue	Total Revenue	Revenue - Expenditure	Cumulative Revenue - Expenditure with interest
2012-2016	\$1,117,726	\$447,090		\$447,090	-\$670,636	-\$771,661
2017	\$1,075,814	\$430,326	\$534,226	\$964,552	-\$111,262	-\$917,648
2018	\$1,040,000	\$416,000	\$326,000	\$742,000	-\$298,000	-\$1,256,942
2019	\$28,500	\$11,400	\$315,000	\$326,400	\$297,900	-\$1,015,604
2020	\$228,000	\$91,200	\$250,000	\$341,200	\$113,200	-\$948,106
2021	\$10,000	\$0	\$250,000	\$250,000	\$240,000	-\$750,771



FY 2018 IIA Fees

Use	Unit	Water	WW
Office/Dry Laboratory	ft ²	\$0.60	\$0.62
Parking Garage	ft ²	\$0.60	NA
Commercial/Institutional	ft ²	\$1.01	\$1.02
Wet Laboratory	ft ²	\$1.21	\$1.23
Multifamily Residential	Bedrooms	\$281.51	\$286.19
Hotel/Motel	No. Rooms	\$402.15	\$408.84



Proposed FY 2019 IIA Fees

Use	Unit	Water	WW
Office/Dry Laboratory	ft ²	\$0.62	\$0.63
Parking Garage	ft ²	\$0.62	NA
Commercial/Institutional	ft ²	\$1.04	\$1.05
Wet Laboratory	ft ²	\$1.24	\$1.27
Multifamily Residential	Bedrooms	\$289.95	\$294.78
Hotel/Motel	No. Rooms	\$414.21	\$421.11
Percent Increase from 2017	3.0%	3.0%	

*Proposed inflationary increase of 3% based on Engineering News Record Construction Cost Index



Recommendation

 UAB recommend that the City Commission approve the proposed FY2019 I-District Infrastructure Improvement Area Fees

